# MESSRS:

# SPECIFICATION FOR APPROVAL

## 产品规格书

DESCR	[PT]	ION		•	SMD BUZZER
PART	NO.			•	HYG-8530A
USER'	S	PART	NO.	•	
DATE				•	2013-06-06
CUSTON	<b>MER</b>	APPRO	VED	•	

Approved By	Checked By	Made	By

## 兴化市华宇电子有限公司

XINGHUA HUAYU ELECTRONICS CO., LTD

地址: 江苏省兴化市陈堡工业区人民路1号 电话: 0523-83723110 传真: 0523-83723118 手机: 15061045003 邮箱: china\_hydz@163.com

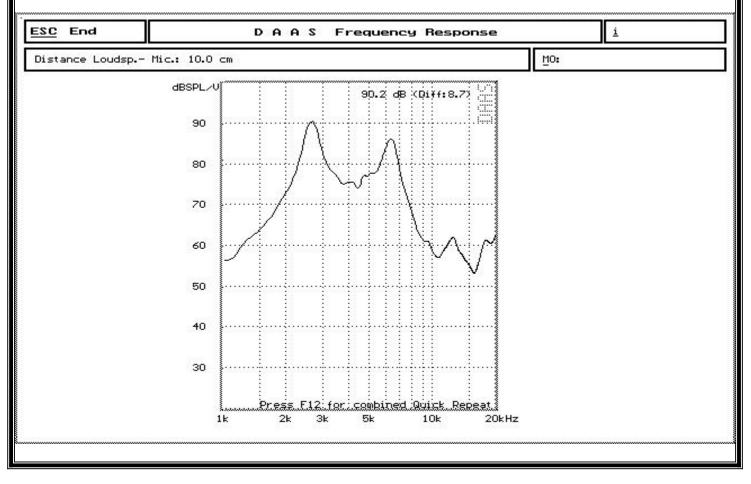
### HYG8530A

#### **1**. Electrical Characteristics

#### VER .:0

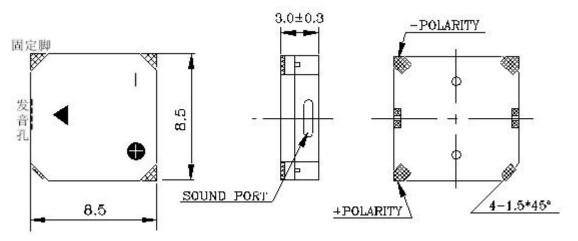
Туре	HYG8530A-3027	HYG8530A-5027		
Operating Voltage (Vp-p)	2~5	$4^{\sim}6$		
Rated Voltage (Vp-p)	3.6	5		
Coil Resistance (Ω)	16±3	$32 \pm 4$		
Oscillation Frequency (Hz)	27	2700		
Current Consumption (mA/max.)	90 at Rated Voltage			
Sound Pressure Level (dB/min.)	86 at 10cm at	86 at 10cm at Rated Voltage		
Operating Temperature (°C)	-20 ~	-20 ~ +60		
Storage Temperature (°C)	-30 ~	-30 ~ +80		
Environmental protection rule	RC	ROHS		
PS : Vp-p=1/2duty, square wave	1			

#### 2. Typical Frequency Response Curve



#### **3** . Dimensions and Material

#### 3-1 Shape

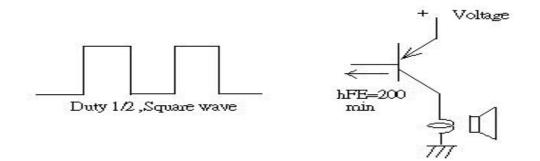


Unit: mm TOL:  $\pm 0.3$ 

#### **3-2 Material**

Housing	LCP plastic resin (Color : Black)
Leading Pin	Tin Plated Brass
Weight (Gram)	0.6

#### 4 . Recommend Driving Circuit



The base current Ib should high enough so that it saturates the collector current of the transistor with the CB load.

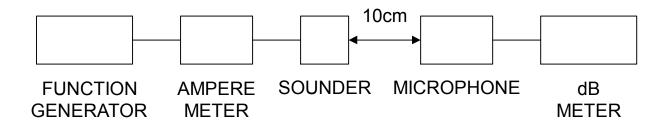
#### **5. TESTING METHOD**

#### · Standard Measurement conditions


*Temperature:25±2°C Humidity:45-60%* 

#### · Acoustic Characteristics

The oscillation frequency, current consumption and sound pressure are measured by the measuring instruments shown below.



In the measuring test, buzzers is placed as follows:

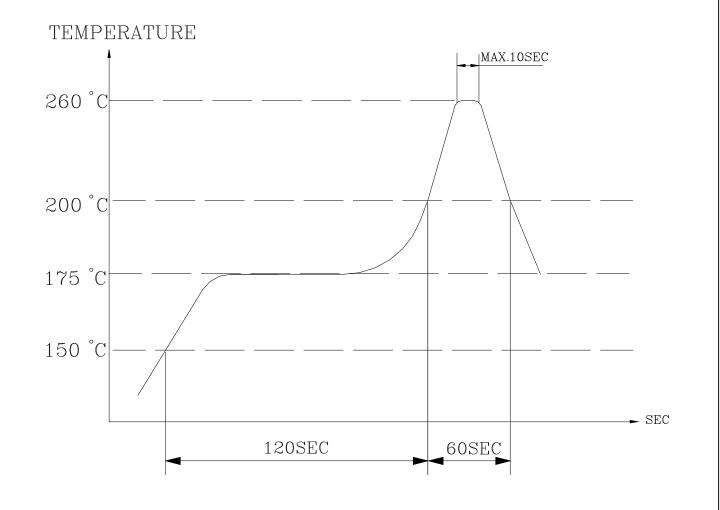


#### 6. RELIABILITY

ITEMS	METHOD OF TEST AND MEASUREMENTS	PERFORMANCE
Coldness	After 98 hours of being exposed to -30 $^{\circ}\!C$	No abnormality
withstanding	environment, should be returned to normal	shall exist
	environment for 2 hours, then re-proceed to test.	
Hotness	After 98 hours of being exposed to +80 ${\mathcal C}$	No abnormality
withstanding	environment, should be returned to normal	shall exist
	environment for 2 hours, then re-proceed to test.	
Humidity	After 98 hours of being exposed to 40 $^{\circ}\!\!{\mathcal C}$ 95%RH	No abnormality
withstanding	environment in actual operation, should be	shall exist
	returned to normal environment for 2 hours, then	
	re-proceed to test.	
Durability	Testing after 1,000 hours actual continuous	No abnormality
	operation. (at standard measurement conditions)	shall exist
Drop	A natural drop from 75cm high down to the	No abnormality
withstanding	ground.	shall exist
Vibration	Vibration of 2,000 cycles per minute, 2mm	No abnormality
withstanding	amplitude, applied in X, Y and Z directions for 30	shall exist
	minutes each.	

#### 7.Soldering Condition

- (1)Recommendable reflow soldering condition is as follows
   (Reflow soldering is twice)
- Note:It is requested that reflow soldering should be executed after heat of product goes down to normal.



Heat resistant line (Used when heat resistant reliablity test is performed)

(2)Manual soldering
Manual soldering temperature 350 C within 10 sec.

